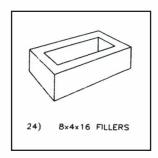
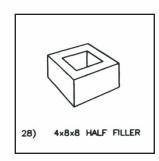


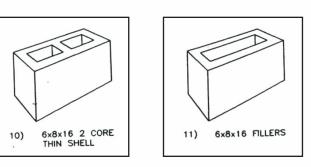
787 858-1375 / 787 858-3089

Industrial Concrete Mansonary Construction Concrete Masanary Shapes and Sizes for blocks

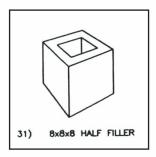


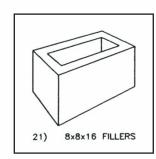




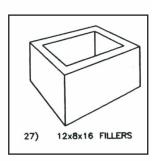


Units Properties Unit per Square Feet Av. Weight (normal) Color 8x4x16 1.125 Units 13.8 Lbs. Natural 4x8x8 4.5 Units 9.4 Lbs. Natural 4x8x16 1.125 Units 17.4 Lbs. 5 Colors 6x8x16 1.125 Units 26.2 Lbs. Natural 6x8x16 1.125 Units 27.8 Lbs. Natural





33) 4x12x12 ORNAMENTAL



Units Properties Unit per Square Feet Av. Weight (normal) Color 8x8x8 2.25 Units 19.2 Lbs. Natural 8x8x16 1.125 Units 27.8 Lbs. Natural 4x12x12 1 Units 20 Lbs. 5 Colors 12x8x16 .75 Units 42.7 Lbs. Natural

Sampling and Testing: The purchaser or authorized representative shall be accorded proper facilities to inspect and sample the units at the place of manufacture from the lots for delivery. Sample and test units in accordance with Test Methods C 140.